


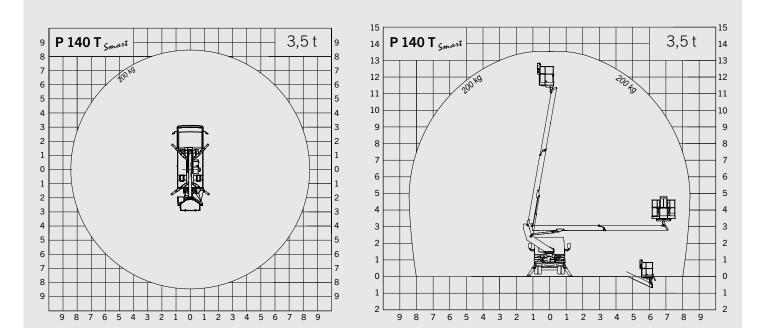


FAST AND SECURE OPERATION FOR ALL MAINTENANCE TASKS AT HEIGHT – WITHOUT DRAWBACKS

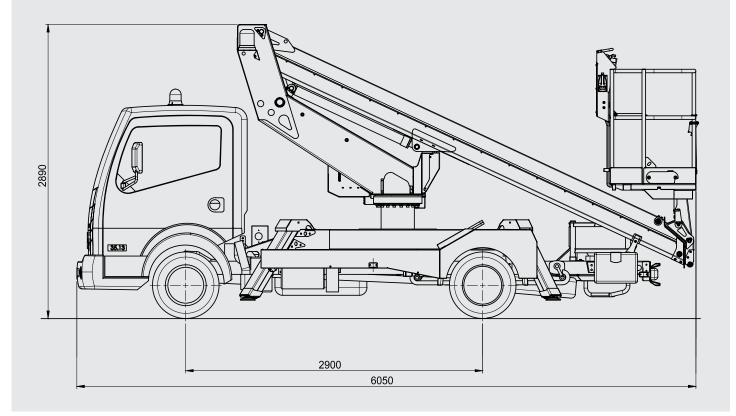




WORKING DIAGRAMS



DIMENSIONS



- **>** Small & clever for use in city centres
- Compact design and easy operation
- Fully hydraulic operation
- ◄ Ergonomic design
- High manoeuvrability thanks to the extremely short wheelbase
- ↗ Safe working
- ↗ Professional PALFINGER quality

TECHNICAL SPECIFICATIONS


Max. working height	13.5 m
Max. basket bottom height	11.5 m
Max. outreach	8.4 m
Angle of main boom	-25° to + 80°
Rotation angle of turntable	370°
Rotation angle of basket	2 x 90°
Basket load	stand. 200 kg
Size of basket	1.4 x 0.85 x 1.1 m
Height in transport position	2.89 m
Width in transport position	2.1 m
Total length	6.05 m
Total weight	3200 kg

OPTIONAL

Fiberglass basket
Basket capacity 230 kg
Insulation 1000 V
Aluminium Side bars 200 mm
Basket load device
Electric motor 230 V
Working adjustable light 60 W on the basket
Customised paintwork boom

LIFETIME EXCELLENCE

THE RESULT IS PALFINGER ACCESS PLAT-FORMS FEATURING THE MOST STATE-OF-THE-ART HEIGHT TECHNOLOGY THAT ACHIEVE ABSOLUTE PEAK PERFORMANCES, EVEN WHEN CONFRONTED WITH THE MOST DIFFICULT OF JOBS IN PRACTICE. DEVELO-PED FOR THE GLOBAL MARKET, DESIGNED FOR THE FUTURE.



For further information please visit: www.palfinger.com/thebrand

Units shown in the leaflet are partially optional equipped and do not always correspond to the standard version. Country-specific regulations must be observed. Dimensions may vary. Subject to technical changes, errors and translation mistakes.